User Manual for Parking Module of Newtown Kolkata Development Authority Website

Table of Contents

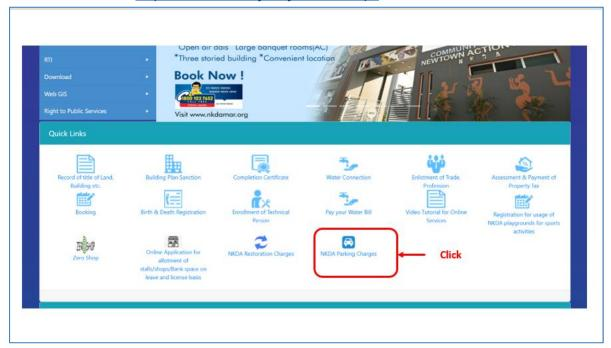
1	Froi	ntend User Manual of "Parking Module"	. 3
	1.1	Parking Module:	. 3
	1.2	Fetch Bill & Pay Sub Module	. 3
	1.3	Payment Process	. 5
	1.4	Part Payment Process:	. 8

1 Frontend User Manual of "Parking Module"

1.1 Parking Module:

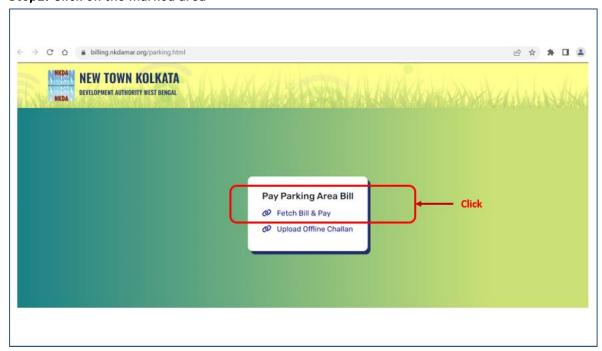
Go to the website of NKDA and click on the" NKDA Parking Charges" button.

URL of the Website: https://nkdamar.org/Pages/index.aspx



1.2 Fetch Bill & Pay Sub Module

Step1: Click on the marked area

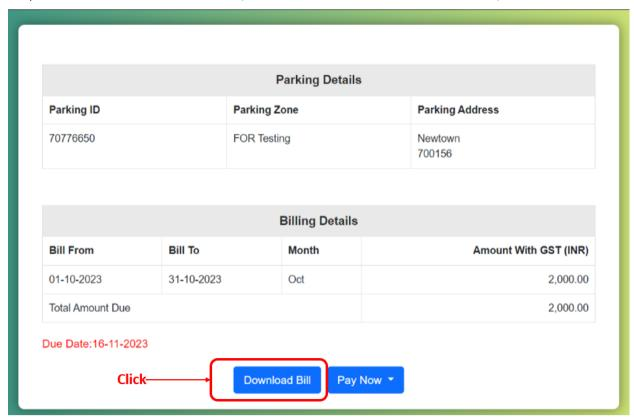


Step2:

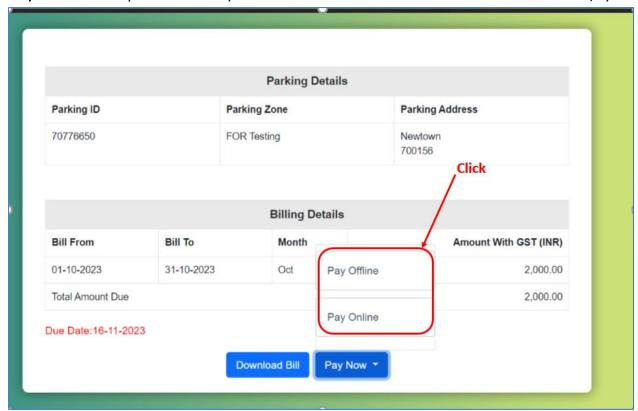
▶ Enter Parking ID and click on "Fetch Bill" option.



Step3: To view the downloaded bill in pdf format, click on the "Download Bill" option.



Step4: Click on "Pay offline" or "Pay Online" button in whatever transaction method wants to pay.



1.3 Payment Process

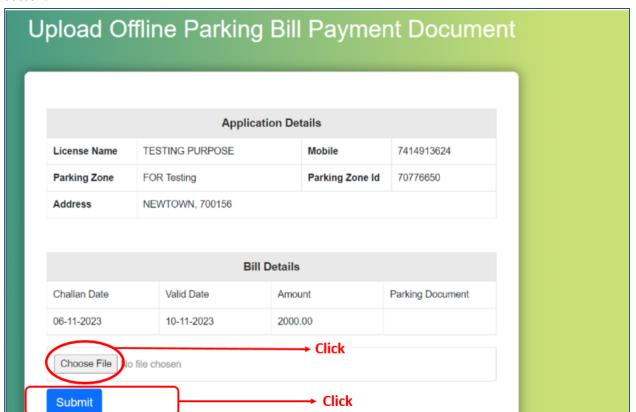
Step1: For offline payment process Click on "Upload Offline Challan" option.



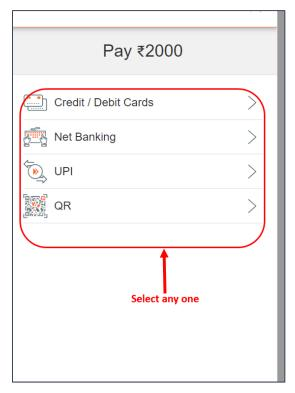
Step2: In case of offline payment user has to enter the Challan No. and Click on the "Submit" button.



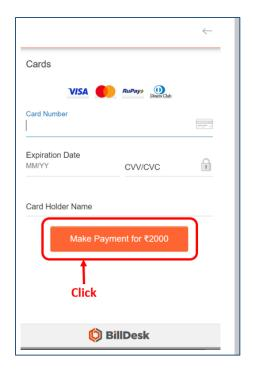
Step3: After Putting the Challan No. User has to upload the invoice copy and click on the "Submit" button.



Step4: In Case of Online Payment User has to choose the payment transaction method, fill the details.



Step5: Finally Click on "Make Payment" to complete successfully online payment process.



1.4 Part Payment Process

In case of Part Payment User has to follow the same procedure as mentioned above.

